Best Practices for Adopting BPMN 2.0





Bruce Silver www.brsilver.com (BPMS Watch) bruce@brsilver.com @bpmswatch



Peter Harrad

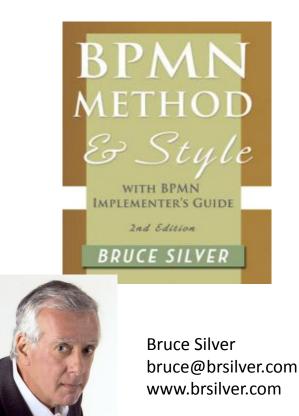
www.orbussoftware.com peter.harrad@orbussoftware.com

- 1. Introduction and welcome
- 2. What is BPMN?
- 3. Why use BPMN 2.0?
- 4. Best Practices
- 5. Getting Started with BPMN 2.0
- 6. BPMN 2.0 News / Upcoming events?

About Me

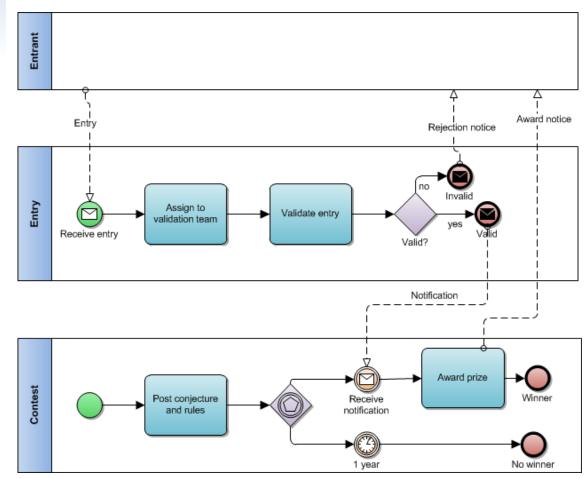


- BPMN training since February 2007
 - The leading provider of BPMN training and certification, on a variety of BPMN tools
- Member of BPMN 2.0 technical committee in OMG
- Author of BPMN Method and Style 2nd ed. (www.bpmnstyle.com)
- BPMS Watch, commentary on BPMN and BPM Suites (www.brsilver.com)
- Developer of tools to support the "Method and Style" approach of BPMN training





 A diagramming notation for business process models





- A diagramming notation for business process models
- 2. An OMG standard

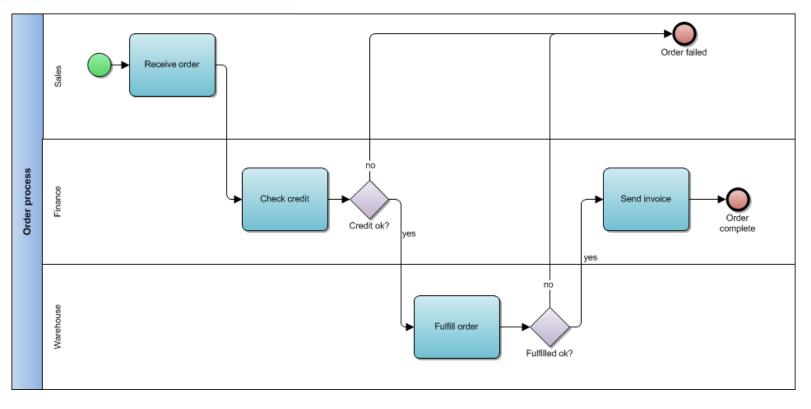
Business Process Model and Notation (BPMN)

Version 2.0

OMG Document Number: formal/2011-01-03 Standard document URL: http://www.omg.org/spec/BPMN/2.0 Associated Schema Files: dtc/2010-05-04 -- http://www.omg.org/spec/BPMN/20100501 XMI: BPMN20.cmof BPMNDI.cmof DC.cmof DI.cmof XSD: BPMN20.xsd BPMNDI.xsd DC.xsd DI.xsd Semantic.xsd XSLT: BPMN20-FromXMI.xslt BPMN20-ToXMLxslt dtc/2010-05-15 -- http://www.omg.org/spec/BPMN/20100502 Infrastructure.cmof Semantic.cmof



- A diagramming notation for business process models
- 2. An OMG standard
- 3. Flowchart-based



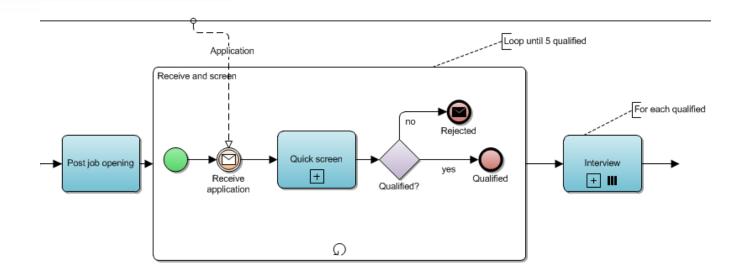


- A diagramming notation for business process models
- 2. An OMG standard
- 3. Flowchart-based
- 4. Conceptually simple

Element	Description	Notation
Event	An Event is something that "happens" during the course of a Process (see page 242) or a Choreography (see page 346). These Events affect the flow of the model and usually have a cause (<i>trigger</i>) or an impact (<i>result</i>). Events are circles with open centers to allow internal markers to differentiate different <i>triggers</i> or <i>results</i> . There are three types of Events, based on when they affect the flow: Start, Intermediate, and End.	\bigcirc
Activity	An Activity is a generic term for work that company performs (see page 153) in a Process. An Activity can be atomic or non-atomic (compound). The types of Activities that are a part of a Process Model are: Sub-Process and Task, which are rounded rectangles. Activities are used in both standard Processes and in Choreographies.	
Gateway	A Gateway is used to control the divergence and convergence of Sequence Flows in a Process (see page 147) and in a Choreography (see page 351). Thus, it will determine branching, forking, merging, and joining of paths. Internal markers will indicate the type of behavior control.	\bigcirc
Sequence Flow	A Sequence Flow is used to show the order that Activities will be performed in a Process (see page 97) and in a Choreography (see page 326).	



- A diagramming notation for business process models
- 2. An OMG standard
- 3. Flowchart-based
- 4. Conceptually simple
- 5. Expressive



- A diagramming notation for business process models
- 2. An OMG standard
- 3. Flowchart-based
- 4. Conceptually simple
- 5. Expressive
- A common language shared by business and IT



Business analyst

Process Owner



IT architect/ Developer



BPMN







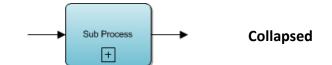
1. Built-in semantics and rules

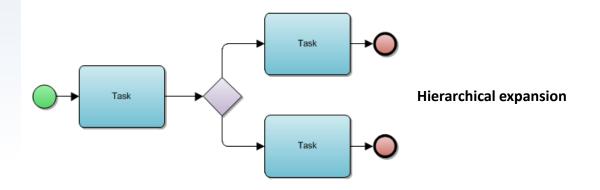
Element	Description	Notation
Event	An Event is something that "happens" during the course of a Process (see page 242) or a Choreog- raphy (see page 346). These Events affect the flow of the model and usually have a cause (<i>trigger</i>) or an impact (<i>result</i>). Events are circles with open centers to allow internal markers to differentiate different <i>triggers</i> or <i>results</i> . There are three types of Events, based on when they affect the flow: Start, Intermediate, and End.	\bigcirc
Activity	An Activity is a generic term for work that company performs (see page 153) in a Process. An Activity can be atomic or non-atomic (compound). The types of Activities that are a part of a Process Model are: Sub-Process and Task, which are rounded rectangles. Activities are used in both standard Processes and in Choreographies.	
Gateway	A Gateway is used to control the divergence and convergence of Sequence Flows in a Process (see page 147) and in a Choreography (see page 351). Thus, it will determine branching, forking, merging, and joining of paths. Internal markers will indicate the type of behavior control.	\diamond
Sequence Flow	A Sequence Flow is used to show the order that Activities will be performed in a Process (see page 97) and in a Choreography (see page 326).	

How BPMN Differs from Flowcharts

orbus

- 1. Built-in semantics and rules
- 2. Hierarchical view
 - Drilldown to any level of detail...while retaining integrity of a single model end-toend

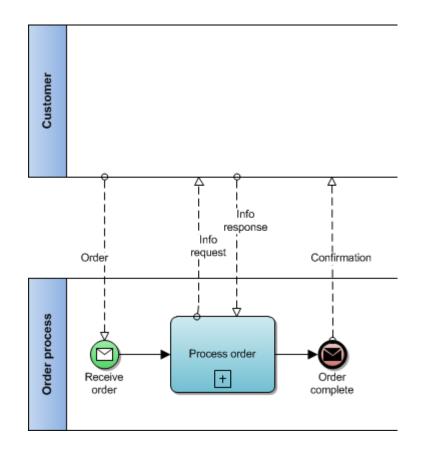




How BPMN Differs from Flowcharts

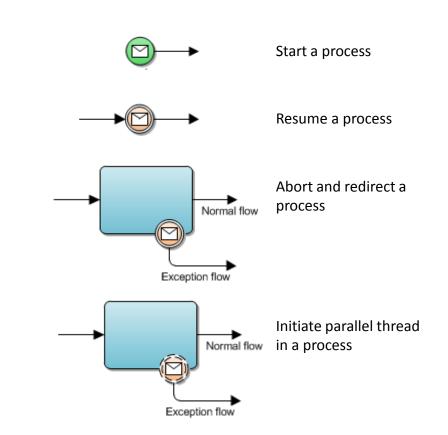


- 1. Built-in semantics and rules
- 2. Hierarchical view
- May show inter-process "collaboration"



How BPMN Differs from Flowcharts

- 1. Built-in semantics and rules
- 2. Hierarchical view
- May show inter-process "collaboration"
- 4. Depicts event-triggered behavior
 - Event can start a process, resume a paused process, abort an activity and redirect to exception flow, start a new parallel thread...





BPMN 2.0



- Finalized August 2010, formally adopted January 2011
- 1. A few important new elements in the notation
 - Non-interrupting events
 - Event subprocess
 - Data store
- 2. An XML language... no longer just a notation
 - Most of the changes in BPMN 2.0 are "below the waterline"
 - Model interchange
 - Model validation services
- 3. Tool conformance specification
 - Formal metamodel clarifies the rules
 - Descriptive and Analytic subclasses
 = Level 1 and Level 2 palettes
- 4. Executable BPMN

3		BaseElement (from Foundation)			
id : String		(non roundatory			
Â			+ documentation		
Definitions (from Infrastructure)	+ definition + rootElemer	nts (from Foundation)	(from Foundation)		
name : String	01 .	>	EtextFormat : String		
3 targetNamespace : String 3 expressionLanguage : String 3 typeLanguage : String 3 exporter : String 3 exporter/Version : String	+ definitions + diagram	s BPMNDiagram			
	\$	(from BPMNDI)	R		
	1 *				
	+ definition + impor	(from Infrastructure)			
	+ definition + impor	importType : String			
	1 .	i≕ location : String i≕ namespace : String			
	+ definition + relationshi	(Irom Foundado			
	1 Es type : String Es direction : RelationshipDirection				
	+ extension	S E Extension (from Foundation)			
	1 .	📾 mustUnderstand : Boolean			
	1.0" encoding="UTF-8"?>				
http://www.omg. http://www.omg. 3 ⇒ 4	org/spec/DD/20100524/DI" xmlr org/spec/BPMN/20100524/MOE	ns:xs="http://www.w3.org/2001/XMLSchema DEL http://www.omg.org/spec/BPMN/2.0/20 rocess" processRef="_4.0.process"/>	ttp://www.omg.org/spec/BPMN/20100524/DI" xn a" xmlns xsi="http://www.w3.org/2001/XMLSche 100501/BPMN20.xsd">		
6 <message< td=""><td>Flow id="_221.0" name="Order'</td><td>sourceRef="customer" targetRef="_23.0"/></td><td></td></message<>	Flow id="_221.0" name="Order'	sourceRef="customer" targetRef="_23.0"/>			
		e order" sourceRef="customer" targetRef="			
		quest" sourceRef="_160.0" targetRef="cust sponse" sourceRef="customer" targetRef="			
		cancellation" sourceRef="customer" targetF			
11 <message< td=""><td>Flow id="_226.0" name="Confin</td><td>mation" sourceRef="_148.0" targetRef="cus</td><td>stomer"/></td></message<>	Flow id="_226.0" name="Confin	mation" sourceRef="_148.0" targetRef="cus	stomer"/>		
		tion notice" sourceRef="_206.0" targetRef=			
13 <message 14 <td></td><td>e order" sourceRef="customer" targetRef="</td><td>_100.4 /2</td></message 		e order" sourceRef="customer" targetRef="	_100.4 /2		
	" 4.0.process" name="My Proc	ess">			
16 ⊖ <laneset></laneset>					
	="_1.0" name="My Process">				
17 🔶 <lane id<="" td=""><td></td><td></td><td></td></lane>					
17 18 <pre>lane id clane id clane id clane id</pre>	NodeRef>_34.0				
17 ⊖ <lane id<br="">18 <flow 19 <flow< li=""></flow<></flow </lane>	NodeRef>_34.0 NodeRef>_48.0				
17 ← <lane id<="" td=""> 18 <flow< td=""> 19 <flow< td=""> <flow< td=""> 20 <flow< td=""> <flow< td=""></flow<></flow<></flow<></flow<></flow<></lane>	NodeRef>_34.0				

Why Use BPMN 2?




- 1. Document existing processes
 - Communicate process logic via the diagram
 - Analyze for potential improvement
- 2. Design improved processes
 - Communicate with stakeholders
 - Project performance improvement via simulation
- 3. Specify business requirements for IT process solution
 - Leverage "common language" shared by business and IT
- 4. Implement an automated process in a BPMS
 - Almost all today base flow logic on BPMN
 - ... whether or not they use BPMN 2.0 xml for the execution details
- BPMN has become the critical foundation skill for anything you do in BPM



- The basic purpose of BPMN is to communicate the process logic through a diagram
- Basic principles of "good BPMN"
 - 1. Clarity
 - Process logic is unambiguous from the diagram alone
 - 2. Completeness
 - Essential features of the process as a whole are obvious at a glance
 - How the process starts
 - Its possible end states, including exceptions
 - Its interactions with the customer and other external entities
 - 3. Correctness
 - Conforms to the semantics and rules defined by the spec
 - 4. Consistency
 - Given same set of "facts", all modelers create (more or less) the same diagram



- Bad BPMN is the norm
 - Process logic not clear from the diagram
 - Incomplete essential features of the process omitted
 - Incorrect violates rules of the spec
 - Inconsistent models not shareable between projects and groups
- Good BPMN requires training
 - 1. Correct usage of the BPMN shapes and symbols
 - Which ones you need, which you can forget
 - 2. A *methodology* for creating **complete** and **consistently structured** diagrams
 - 3. Principles of *BPMN style* to make the meaning **clear** from the diagram alone
- Only #1 above is part of the BPMN spec
 - The others are additional constraints: "BPMN Method and Style"
 - You need all 3 to achieve "good BPMN", so training should provide all 3
 - BPMN Method and Style training on Good e-Learning site provides this



- Experience in various consulting organizations and software startups
- Lead consultant with Orbus since 2007
- 15 years in modeling techniques, including BPMN







- 1. Common Pitfalls
- 2. Choosing the Scope of Process Work
- 3. Defining / Agreeing Process Modeling Standards
- 4. Tools
- 5. Training



Examples:

- 1. Process modelers have a poor understanding of BPMN and use notation incorrectly / inconsistently. Huge amount of potential future rework.
- 2. Process models are too technical or too detailed to be understood by the business
- 3. Projects run out of time by trying to cover too much



Consider, for example:

- 1. What is the Organisational Coverage / Scope?
- 2. What does the Sponsor want to know?
- 3. How much detail (levels) do we need to go into?
- 4. The level of BPMN detail required for the knowledge of the audience?
- 5. How much time to we have to document this?



Choosing a Level of BPMN Detail

1. BPMN 2.0 Introduces three Levels of conformance

- Level 1 Descriptive
- Level 2 Analytic
- Level 3 Executable

2. Select a level of detail that suits both...

- the experience of the process modelers
- the target audience for your models



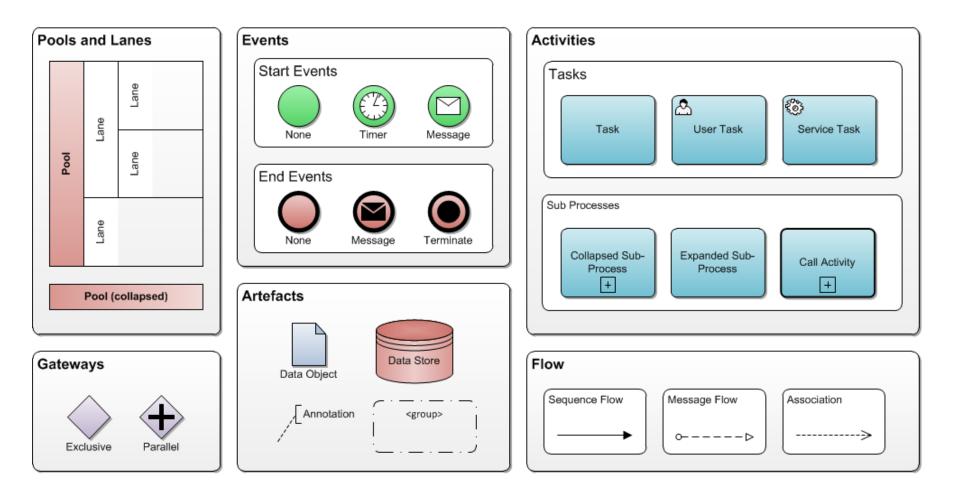
BPMN diagrams can be misintepreted.

eg. Message Event NOT "Send an Email"



Level 1 - Descriptive

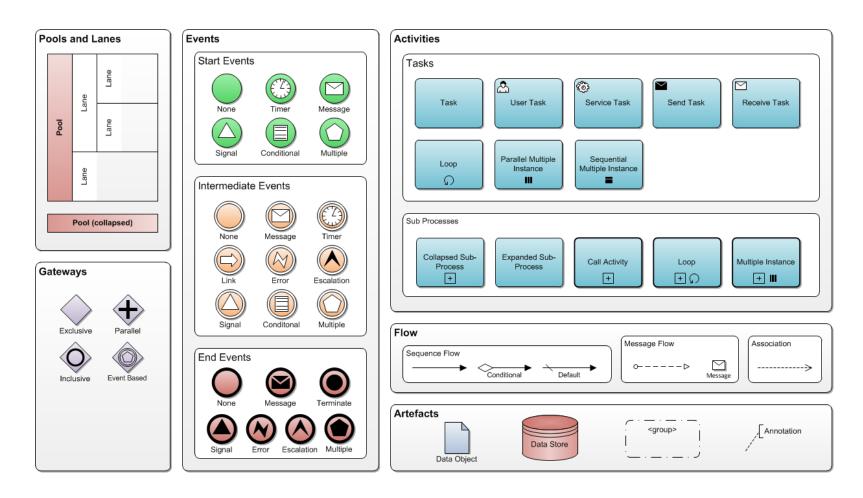
The basic set of diagram elements used to meet the needs of business users.





Level 2 - Analytic

Leverages the extended BPMN palette to create detailed models



• •



Activities, Events

for example



Activities should be named VERB – NOUN

Eg. "Capture Beverage Order", "Record Card Payment",



Events should be named NOUN - VERB

Eg. "Beverage Order Captured", "Card Payment Recorded"



Pools and Lanes

for example



Decide what you would like to the Pools and Lanes to Represent

Pool: Organisation Unit? Name of the Process? **Lane:** Role? System?

Agree on a Fixed List of Roles that can be used as Lanes

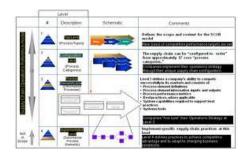
Can these be sourced from your HR Team?



Classify your Processes within a framework

APQC PCF




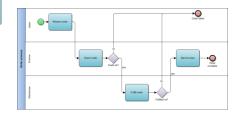


SCOR

eTOM

Strategy, Infrastructure & Product		Operations	Operations				
Strategy & Commit	Infrastructure Liferensie Management	Product Lifecycle Management	Operation s Support & Readiness	Fu	dilmont .	Assurance	Dilling & Rovense Managemen
Marketing & G	Offer Managemen	st .	Customer P	islation	ship Mana;	persent	S15 S2 3
	0	1		11			
Service Deve	iopment & Manay	persent	Service Mar	agene	st & Opera	tions	
	1	1		11		10	T
	Computing and		Resource N (Applicatio				
A CHARGE STREET	1	1		11	0.000	I CARGO CONTRACTO	1
Supply Chain	Development &	Management	SupplierPa	rtner fle	qidenobuli	Management	
	1	10		TL.		10	1
and and a state		<u> </u>	00				
Enterprise	Management	here and	1010-000	1112			10000
Strategic & Enterprise Planning Enterprise Risk Man agement			Enterprise Effectiveness Management Management				
			alentedder & External Kations Marapersent Hanapersent				







- **1. Central Repository for Process Models**
- 2. Enforce Process Modeling / Documentation Standards
- 3. Benefits of a BPA tool Re-use, BPMN Validation Rules, Reporting, Simulation,..
- 4. Share Process Models with the Business Online

But... Choose an appropriate tool for the level of Process Maturity. A tool should speed up documentation of processes, not slow it down.



- 1. Document your chosen Process Modelling Standards, with examples, and use these to guide your team
- 2. Formal BPMN Training will help your team deliver accurate and consistently styled diagrams, that are easier for the business to understand
- 3. Launch of BPMN 2.0 eLearning course in partnership with Good e-Learning and Bruce Silver

Next Steps – Getting Started with BPMN

Overview, Stencils and Templates for Visio

- BPMN 2.0 Starter Pack (MS Visio)
- For your free copy visit <u>www.orbussoftware.com/bpmn</u>
- View the iServer BPA Solution <u>www.orbussoftware.com/bpa</u>
- Register to download free starter pack, this presentation & good elearning course brochure

Training

- Online BPMN 2.0 Course Available in June 2012
- Learn online in your own time.
- Register by June 30th for a brochure and pre-release discount of 10% -<u>www.goodelearning.com</u> CODE: 0MG201206

Reading

- Recommended reading: BPMN Method & Style, Bruce Silver
- <u>www.brsilver.com</u>

